

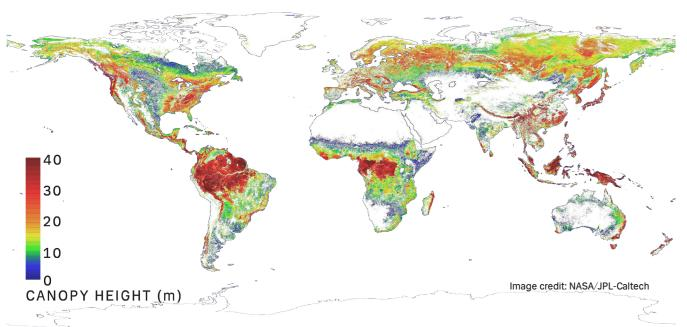
Increasing population of present cities caused rapid decline in their attractiveness. Both, better road infrastructure and wide variety of public transport encourage us to move out to the more peaceful and quiet greenbelts. However, did we ever thought how it is possible that there always is a place for another new estate?

Sometimes we forget that deforestation is the only way to expand in a traditional way. Like a virus we are taking territories that do not belong to us. We want to be "close" to nature and in the same time we are the ones responsible for its devastation.

This project is an example of the solution to this problem

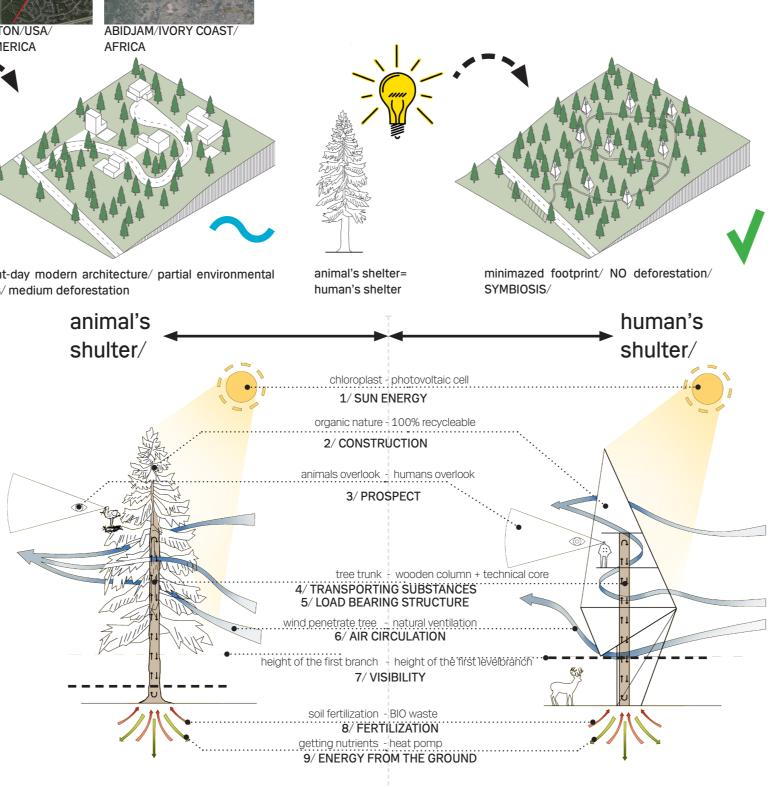
LOCALIZATION/

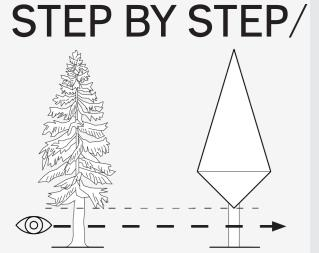
Although at the beginning this project arose by observing only the local situation, after some research it was obvious that this must be rather a world-wide strategy. Majority of countries started adopting the western model of lifestyle, where deforestation for residential purposes was happening on regular basis. "Primeval symbiosis" is a very flexible project in its form so that it could be brought into effect almost everywhere, if needed. The factor that influences mostly the possible placement is depending on the height of forest canopies. Because of the their shadows the shelter construction should be located in areas marked between blue and green range of colors on the map below.



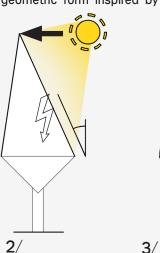


2/ Beach Rock Tree House





minimazed footprint/ not blocking the view/ geometric form inspired by a tree shape



creating appropriate angle for PV surface

extending usable space on the first level for mudroom

adding two extra columns to balance the construction

SOLUTION/

The aim was to design a structure that would not have any footprint on the nature. Fully functional interior was intended for two people and if needed, in special occasions could be extended up to four. In order to provide as much space as possible alternating threads stairs were implemented. This allowed fitting spacious interior into a compact and light form. Construction divides into 4 levels with a clear different functional program on each floor. This well equipped structure is a balance of comfortableness and practicality.

